









December 2020







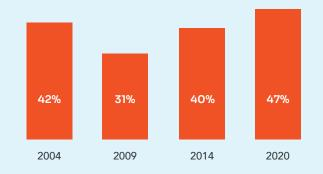
For years, afterschool programs have kept kids safe, inspired them to learn, and offered parents peace of mind that their children are constructively engaged in the hours between the end of the school day and when parents return from work.

Yet, in Delaware, America After 3PM found that **for every child in an afterschool program, 4 are waiting** to get in, with **21,404 children** alone and unsupervised after school.

The number of students left without afterschool in Delaware is on the rise

There are now 62,518 children (47%) in Delaware who would be enrolled in an afterschool program if one were available to them. In the last decade, the number of children unable to access afterschool programs has grown in Delaware by 24,046.

Unmet demand for afterschool programs by year



Delaware children who are fortunate enough to take part in afterschool programs are receiving critical supports

90% of Delaware parents are satisfied with their child's afterschool program. Delaware children in afterschool programs are:

S	Building life skills	71%
	Getting help with homework	67%
	Engaging in STEM or computer science learning opportunities	87%

R	Taking part in physical activities	81%
Ö	Receiving healthy snacks or meals	68%
	Interacting with peers and building social skills	91%

Additionally, Delaware parents report high levels of satisfaction with supports in their child's afterschool program, including:

\bigcirc	A safe environment	95%
P.J	Knowledgeable and caring staff	89%





Moreover, Delaware parents report that afterschool programs are a lifeline for working families:

74%	of parents with a child in an afterschool program agree that the program helps them keep their job or work more hours
85%	of parents overall agree that afterschool programs provide working parents peace of mind

16,237

Number of children in afterschool programs

5.9 hours

Average hours per week children spend in an afterschool program

3.9 days

Average days per week children spend in an afterschool program

\$116.30

Average weekly cost of afterschool programs*

*Among parents who report that they pay a fee for their child's afterschool program 18%

Percentage of children in afterschool who are from low-income households

65%

Percentage of afterschool programs located in a public school building

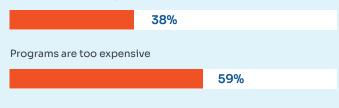


Cost and access top the list of roadblocks to afterschool program participation

A significant percentage of parents in Delaware report challenges to enrolling their child in an afterschool program, for example, **3 in 5** parents said that the cost of programs was an important factor in their decision not to enroll their child in a program.

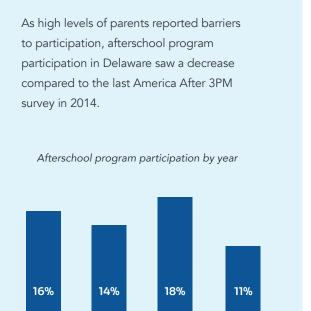
% of parents reporting they did not enroll their child in an afterschool program because of the following:

Lack of available programs



No safe way for their child to get to and from programs

49%



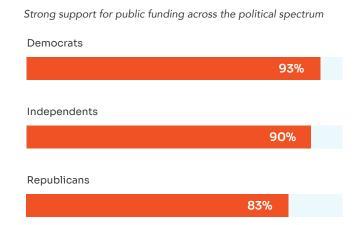
2014

2020

There is significant bipartisan support for greater investment in afterschool

To help ensure that all children in Delaware who want to participate in an afterschool program are able, greater investment in afterschool is needed. Support for public funding for afterschool programs in Delaware is high, with **85% of parents in favor of funding** for programs that provide afterschool opportunities.

In the face of the ongoing pandemic, parents nationally continue to see afterschool programs as a resource to promote their child's growth and development while also helping parents maintain or find employment. In an October 2020 national survey of parents, 77% agreed that Congress should provide additional funding for afterschool programs to operate during virtual school days.



2004

2009

About the survey

America After 3PM is a national survey of parents or guardians of school-aged children, screening 31,055 households and having 14,393 households completing in-depth interviews via an online survey using a blend of national consumer panels. At least 200 households completed interviews in every state and Washington D.C., between January 27 and March 17, 2020. Where the minimum could not be met, supplemental telephone interviews were conducted. Data were collected by Edge Research on behalf of the Afterschool Alliance. The percentages and projected numbers in America After 3PM are based on survey responses from parents. In Delaware, 374 households and 202 children were screened for this study. Child-level statewide projections and total school enrollment numbers are based on 2018-2019 Department of Education, National Center for Education Statistics. Total school enrollment for Delaware is 149,087.

For additional information about America After 3PM, visit: http://www.afterschoolalliance.org/AA3PM/.

America After 3PM was made possible with the support of the New York Life Foundation, Overdeck Family Foundation, The Wallace Foundation, the S.D. Bechtel, Jr. Foundation, Altria Group, the Walton Family Foundation, and the Charles Stewart Mott Foundation.



